# Williamson TH

Series 2

# **Ratings**

91,000 to 119,000 Btuh Input 0.65 to 0.85 GPH #2 Fuel Oil



# Temp-O-Matic High Boy

Oil Furnace

- AFUE's to 83.5%
- Heat exchanger
  - Heavy gauge "wrap-around" design
  - Front flue with top or right side venting
  - Interior baffling for maximum efficiency
  - Spring-loaded observation port with test port
  - Heavy gauge burner mounting plate with studs and nuts
- Blower
  - Multi-speed direct drive
  - Slide-out blower/motor easily removed for service
- Cabinet
  - Appliance finish powder coat paint
  - Heavy gauge with "Seal-Tite" construction
  - Foil-faced insulation for hand-cool surface
  - Fully-enclosed burner and controls
- Burner and controls
  - Factory-wired with simple plug-in connections
  - PSC motor
  - Solid state ignitor

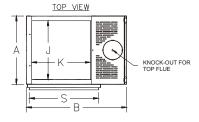


# **RATINGS**

Model	Input	Output	Firing rate	nozzie	AFUE with electric	AFUE without electric	Blower size	Blower motor hp	Maximum cooling capacity	Ship wt.	Blower CFM	
	(Btuh)	(Btuh)	(GPH)		damper	damper			(tons)	(pounds)	@ 0.25° WC	@ 0.50° WC
Direct-drive units												
THB-105	91,000	79,100	0.65		83.5	81.0	GT10-10	1/3	3	210	975	925
	105,000	90,500	0.75	✓	82.0	80.5	GT10-10	1/3	3	210	1100	1050
	119,000	101,500	0.85		81.0	80.0	GT10-10	1/3	3	210	1225	1150
NOTE: Filter size required: THB-105 - (1) 16" x 24"												

# **DIMENSIONS**

ALL DIMENSIONS IN INCHES

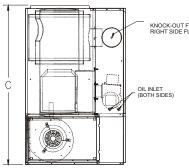


	Fι	ırnace casi	ng	Warm a	ir supply	Retu	Flue	
Model	Width	Depth	Height	Width	Depth	Width	Depth	pipe
	Α	В	С	J	K	R	S	diam.
THB-105	23	33-1/2	53-3/4	19-3/4	19-3/4	15	23	6

**EQUIPMENT** 

ORDER CODE - WARRANTY -

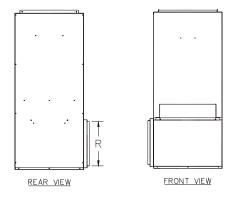
**Note:** THB furnaces are approved for "0" clearance to combustible construction. Refer to installation manual for details and proper installation.



SIDE\_VIEW LOCATOR KNOCK-OUTS FOR RETURN AIR ON BOTH SIDES

- Factory-assembled El
- Hot-rolled steel heat exchanger, pressure tested to assure leaktight construction
- Heavy 14-gauge heat exchanger
- Rugged 20-gauge cabinet with powder coat finish
- Air conditioning fan center
- Leveling legs

- Electrical box with external lowvoltage terminal strip
- Limit control with continuous fan on selector switch
- External filter rack provided (Note 1)
- Barometric damper provided
- High-efficiency flame retention burner (Beckett, Carlin, Riello)
- · Optional two-stage fuel unit



**Note 1:** Attach an external filter rack after cutting opening in side for return air duct connection. Either side can be used.

# Temp-O-Matic High Boy Input in MBH Blower Type DD=Direct Drive Series 2 Burner: B=Beckett C=Carlin R=Riello X=No burner X R

THB - 105 - DD - S2 - B- W

- Limited lifetime warranty on heat exchanger
- 5-year limited warranty on parts
- Optional 5- or 10-year parts and labor warranty



8201 West Calumet Road • Milwaukee, WI 53223



